Abrams

AIP8154 36.00 in



JOB NAME:

TYPE:

NOTES:

DESCRIPTION

The simple lines and brass accents make the Abrams pendant an elegant addition to conference rooms, health care facilities, or any other space that needs a classic touch. The dome is available in opal acrylic, matte acrylic, or hand painted options. Choose from a palette of both painted and metal finishes.

FEATURES & BENEFITS

- Opal acrylic diffuser lens enhances a space with filtered illumination
- Handcrafted in USA

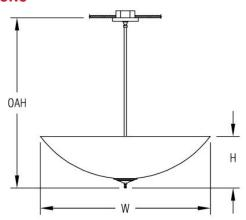
SPECIFICATIONS

- LIGHT SOURCE: White LED or incandescent
- CRI: 80+ or 90+
- Lumen Maintenance: L70 = >50.000 Hrs.
- CCT: Available LED color temperatures: 2700K, 3000K, 3500K, 4000K, 5000K
- DRIVER: LED versions feature integral Class 2 power supply standard
- **DIMMING:** 0-10V controls standard to 10% on LED light engines
- **CONTROLS:** Contact factory for control options (e.g., Lutron Athena, Current NX, nLight, Enlighted, Encelium, Wattstopper, WaveLinx, or Casambi)
- EMERGENCY: Remote battery option is provided with 10W Constant Power Battery back-up, providing 90 Minutes of Emergency operation. Contact factory for other Emergency options.
- DIFFUSER: Opal acrylic is standard; matte acrylic and hand painted lenses optional. Any upward facing LEDs will be covered with a protective lens.
- MODIFICATIONS: Consult factory for all modification requests
- APPROVALS: ETL listed to UL standards (US & Canada) for use in damp locations; not recommended for exterior applications





DIMENSIONS

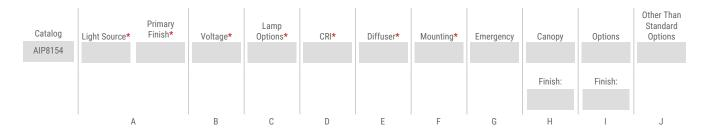


| W | H | OAH | |
|----------------------|----------------------------------|------------|--|
| 36 in | 10.5 in | 36 in | |
| 91.4 cm | 26.7 cm | 91.4 cm | |
| Mounting \ Approxima | Veight te: 50 lb (23 k | (g) | |

CONFIGURATOR

To configure your spec sheet online, go to www.spilighting.com/AIP8154. Not all options are available in all configurations; consult factory for details.

Required Field *



A - LIGHT SOURCE *

To ensure color consistency, SPI uses precise bin selection and strict quality processes to maintain a 3-step (MacAdam) SDCM on all white LED lampings. Published LED luminaire wattages are calculated using a typical power supply efficiency of 88%; exact wattages may vary based on application.

L86W | White 86W LED Light Engine | Delivered Lumens: 6,075

L172W | White 172W LED Light Engine | Delivered Lumens: 12,149

■ **8N100** ¹ | 8INC100W/A19

See last page for finish options

¹ Incandescent Lamp(s) Not Included

B - VOLTAGE *

120-277V | Universal Voltage

120V² | 120 Volt

² For incandescent light source only



C-LAMP OPTIONS*

Apply multiplier from chart for delivered lumens at other CCT's and CRI's. Not required with incandescent.

| 2700K 2700K CC | 1 2700K CC | Z/UUK |
|-------------------------|------------|-------|
|-------------------------|------------|-------|

3000К | 3000К ССТ

3500K | 3500K CCT

☐ 4000K | 4000K CCT

■ 5000K | 5000K CCT

| | 80 CRI | 90 CRI |
|-------|--------|--------|
| 2700K | 1.00 | 0.84 |
| 3000K | 1.00 | 0.84 |
| 3500K | 1.00 | 0.84 |
| 4000K | 1.00 | 0.84 |
| 5000K | 1.00 | 0.84 |

D - CRI *

DF_80 | (default)

90

E - DIFFUSER *


■ DF_OA | Opal Acrylic Diffuser Lens (default)

HP01 | Silver Hand Painted Acrylic Diffuser

HP02 | Beige Hand Painted Acrylic Diffuser

HP03 | Amber Hand Painted Acrylic Diffuser

MA01 | Matte Acrylic Diffuser Lens











F - MOUNTING *

Mounts to standard 4" octagonal junction box with auxiliary mounting holes.

☐ **DF_STM** | Stem Mount (default)

G - EMERGENCY

10W, Constant Power Battery Back-up, with 90 minutes of emergency operation. EMR includes damp location enclosure for Battery back-up.

■ EMR | Emergency Battery Remote




H-CANOPY

SAM45 | 45 Degree Swivel (See last page for finish options)

I - OPTIONS

☐ KS02 | Straight Stem Multi Kit (to Canopy) (See last page for finish options)

KS01 | Straight Stem Multi Kit (to Transition Plate) (See last page for finish options)



J - OTHER THAN STANDARD OPTIONS

Specify overall height required from ceiling to the bottom of the fixture.

OAH | Pendant suspension length other than standard | Length:



Standard Finishes

The colors shown are representative. Their actual appearance may vary due to differences in display settings. You can request color chips by emailing contact@spilighting.com. Please note, finishes may not be available in all configurations.

Paint Colors

| PT01 | PT51 | PT02 | PT04 RAL9001 Cream (Textured) | PT67 |
|---|--------------------------------------|---|---|---------------------------------------|
| RAL9003 Signal White (Gloss) | Matte White (Textured) | White (Textured) | | RAL7044 Silk Grey (Textured) |
| PT53 RAL7035 Light Grey (Textured) | PT54 RAL7037 Dusty Grey (Textured) | PT55 RAL7012 Basalt Grey (Textured) | PT56 RAL7016 Anthracite Grey (Textured) | PT11 Black (Textured) |
| PT57 | PT58 RAL8004 Copper Brown (Textured) | PT59 | PT60 | PT61 |
| RAL1015 Light Ivory (Textured) | | RAL6021 Pale Green (Textured) | RAL1019 Grey Beige (Textured) | RAL7006 Beige Grey (Textured) |
| PT62 RAL1003 Signal Yellow (Textured) | PT63 RAL3001 Signal Red (Textured) | PT64 RAL6001 Emerald Green (Textured) | PT65 RAL5005 Signal Blue (Textured) | PT66 RAL5003 Sapphire Blue (Textured) |

Metallic Paint Colors

| PT22 | PT48 | PT28 | PT49 | PT32 | |
|------------------------------|---------------------------|---------------------------------|----------------------------|------------------------------|--|
| Platinum (Metallic Gloss) | Brass (Metallic Textured) | Dark Stainless (Metallic Gloss) | Bronze (Metallic Textured) | Dark Bronze (Metallic Gloss) | |
| | | | | | |
| PT46 | | | | | |
| Aluminum (Metallic Textured) | | | | | |

Brushed Aluminum

| BAL | |
|------------------|--|
| Brushed Aluminum | |
| | |

Brushed Brass



Polished-Tinted Brass

| ATBR | DTBR | PBR | 1000 |
|----------------------|-------------------|----------------|------|
| Antique Tinted Brass | Dark Tinted Brass | Polished Brass | |

Polished Plated Brass



Specialty Finishes



More RAL®, Pantone®, and custom finishes are available upon request. Setup fee and additional lead time applies. Call factory for details.