# Zynn 2" Ring - Pendant

AIP12205 50.00 in | Direct/Indirect

SPILIGHTING PROJECT DETAILS

JOB NAME:

TYPE:

NOTES:

#### DESCRIPTION


Zynn 2" Ring is the complete tool kit for lighting professionals. This is the line to specify when you need aesthetics you can count on, a wide range of scales, and the performance capabilities to light a space effectively and comfortably.

#### **FEATURES & BENEFITS**

- Sleek 2" x 3" profile
- Create a well-balanced combination of indirect and direct light to increase visual comfort and improve light uniformity
- Get tight to the ceiling with the Close-Mount Indirect Batwing option
- Control up and down components independently
- Seamless housing is finished to your specification
- · Clean, continuous lines of light with zero pixelation
- Superior fit and finish
- · Keep ceilings clean with minimal mounting hardware
- Hidden internal aircraft cable grippers are easy to adjust
- · Handcrafted in USA, BABA Compliant

### **SPECIFICATIONS**

- LIGHT SOURCE: White LED light engine
- DISTRIBUTION: Direct/Indirect
- CRI: 80+ or 90+
- LUMEN MAINTENANCE: L80 = >60,000 Hrs.
- EFFICACY: Up to 115 lm/W delivered
- CCT: 2700K, 3000K, 3500K, 4000K, 5000K
- VOLTAGE: 120-277V standard
- DRIVER: Remote Class 2 power supply. Max distance to the driver (including OAH) is: #18 AWG = 50', #16 AWG = 75', #14 AWG = 100'. For extended distances, contact factory.
- MAX AMBIENT OPERATING TEMP: 42°C (108°F)
- DIMMING: 1% minimum dim level standard
- CONTROLS: 0-10V standard. Lutron Athena, Current NX, and nLight AIR optional. Contact factory for other controls (e.g.,







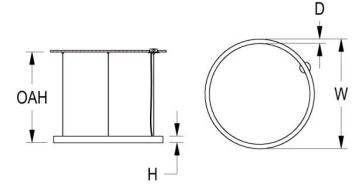




Enlighted, Encelium, Wattstopper, WaveLinx, or Casambi)

- EMERGENCY: Remote battery option is provided with 10W Constant Power Battery back-up, providing 90 Minutes of Emergency operation. Contact factory for other Emergency options.
- INTEGRATED SURGE PROTECTION: LED components are protected against minor surge events
- DIFFUSER: Seamless matte opal acrylic (bottom). Frosted clear acrylic (top).
- CONSTRUCTION: Housing fabricated from 6000 series aluminum extrusion
- FINISH: Housing and mounting components finished to match.
   To specify separately, contact factory. Choose from 26 standard thermoset polyester powder coat paint colors or various metal finishes. RAL®, Pantone®, or custom finishes available upon request.
- MODIFICATIONS: Consult factory for all modification requests, including alternate sizes
- APPROVALS: ETL listed to UL standards (US & Canada) for use in damp locations; not recommended for exterior applications

#### **DIMENSIONS**



<b>W</b> 50 in 127 cm	<b>H</b> 3 in 7.6 cm	<b>D</b> 2 in 5.1 cm	<b>OAH</b> 54 in 137.2 cm
Maunting V		0.1 0111	107.2 0111

Mounting Weight Approximate: 25 lb (12 kg)

#### **CONFIGURATOR**

To configure your spec sheet online, go to <a href="www.spilighting.com/AIP12205">www.spilighting.com/AIP12205</a>. Not all options are available in all configurations; consult factory for details.

#### Required Field \*

Catalog	Light Source*	Primary Finish*	Light Source 2*	Indirect Distribution*	Voltage*	Lamp Options*	CRI*	Controls*	Mounting*	Emergency	Other Than Standard Options
AIP12205											
	Α.		D	0	D		г	0	- 11	1	1

#### A - LIGHT SOURCE \*

To ensure color consistency, SPI uses precise bin selection and strict quality processes to maintain a 3-step (MacAdam) SDCM on all white LED lampings. Published LED luminaire wattages are calculated using a typical power supply efficiency of 88%; exact wattages may vary based on application. Alternative wattages available upon request. Choose a DIRECT light source below:

DIR-L42W   White 42W LED Lig	ht Engine   Delivered	Lumens: 3,020
DIR-L85W   White 85W LED Lig	ht Engine   Delivered	Lumens: 6,112
DIR-L169W   White 169W LED I	ight Engine   Delivered	Lumens: 12,151
Cust_Out		
Lumen Calculator: Enter Lum	ens or Watts if different	than displayed
	LU Min 3020 - Max 1	2151
	W Min 42.0 - Max 16	59.0

See last page for finish options

## **B-LIGHT SOURCE 2\***

Choose an INDIRECT light source below:

☐ IND-L42W   White 42W LED Light ☐ IND-L85W   White 85W LED Light ☐ IND-L169W   White 169W LED Light ☐ CUST_OP_Out   Lumen Calculator: Enter Lumen	Engine (Delivered Lumens: 10,702)
	LU Min 5288 - Max 21277
	W Min 42.0 - Max 169.0



<sup>\*</sup>For requests outside Min-Max range, please contact factory.

 $<sup>\</sup>hbox{\tt *For requests outside Min-Max range, please contact factory}.$ 

C - INDIRECT DISTRIBUTION *
Choose the optical distributing for the indirect portion of the ring:
<ul> <li>□ DF_SME   Symmetric (default)</li> <li>□ BW <sup>1</sup>   Batwing</li> </ul>
Delivered lumens are 90% of the output shown under Light Source 2.
O - VOLTAGE *
120-277V   Universal Voltage
E - LAMP OPTIONS *
Apply multiplier from charts for delivered lumens at other CCT's and CRI's.
☐ 2700K   2700K ССТ ☐ 3000K   3000K ССТ ☐ 3500K   3500K ССТ ☐ 4000K   4000K ССТ ☐ 5000K   5000K ССТ
DIRECT LIGHT INDIRECT LIGHT  80 CRI 90 CRI 80 CRI 90 CRI
2700K n/a 0.84 2700K 1.00 0.84
3000K n/a 1.00 3000K 1.00 0.84
3500K n/a 1.00 3500K 1.00 0.84
4000K n/a 1.00 4000K 1.00 0.84
5000K n/a 1.00 5000K 1.00 0.84
F - CRI *
<ul><li>□ 90</li><li>□ 80   (default)</li></ul>
G - CONTROLS *
Extended lead times may apply for controls other than 0-10V. Contact factory for additional control options such as Enlighted, Encelium, Wattstopper, WaveLinx, Casambi, or others.
<ul> <li>□ DF_DIM1   0-10V Control, 1% Dimming (default)</li> <li>□ AWNR <sup>2</sup>   Lutron Athena Wireless Node, 1% Dimming</li> <li>□ NX <sup>2</sup>   Current NX Wireless, 1% Dimming</li> </ul>
□ NLTA <sup>2</sup>   Acuity nLight Air, 1% Dimming



 $<sup>^{\</sup>rm 2}$  Canopy dimensions may change for SCA and MCA mountings.

#### **H-MOUNTING\***

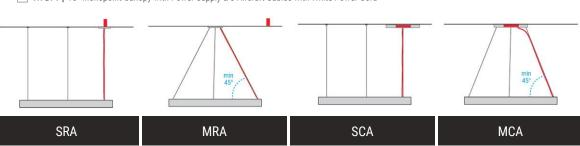
Mounts to standard 4" octagonal junction box (with auxiliary mounting holes for MCA). Field adjustable cables allow fixture to be mounted at a
application appropriate height (up to OAH). Cables must be at least 45° to the fixture.

SRA | 5" Flat Canopy & 3 Straight Aircraft Cables with White Power Cord, Remote Supply

 $\hfill \hfill \hfill$ 

SCA | 18" Canopy with Power Supply & 3 Straight Aircraft Cables with White Power Cord

MCA | 18" Monopoint Canopy with Power Supply & 3 Aircraft Cables with White Power Cord



## I - EMERGENCY

10W, Constant Power Battery Back-up, with 90 minutes of emergency operation. EMR includes damp location enclosure for Battery back-up.

## J - OTHER THAN STANDARD OPTIONS

Specify overall height required from ceiling to the bottom of the fixture. The minimum OAH is half the diameter of the drum plus the diffuser height.

OAH | Pendant suspension length other than standard | Length:

## **Standard Finishes**

The colors shown are representative. Their actual appearance may vary due to differences in display settings. You can request color chips by emailing <a href="mailto:contact@spilighting.com">contact@spilighting.com</a>. Please note, finishes may not be available in all configurations.

#### **Paint Colors**

PT01	PT51	PT02	PT04 RAL9001 Cream (Textured)	PT67
RAL9003 Signal White (Gloss)	Matte White (Textured)	White (Textured)		RAL7044 Silk Grey (Textured)
PT53 RAL7035 Light Grey (Textured)	PT54 RAL7037 Dusty Grey (Textured)	PT55 RAL7012 Basalt Grey (Textured)	PT56 RAL7016 Anthracite Grey (Textured)	PT11 Black (Textured)
PT57	PT58 RAL8004 Copper Brown (Textured)	PT59	PT60	PT61
RAL1015 Light Ivory (Textured)		RAL6021 Pale Green (Textured)	RAL1019 Grey Beige (Textured)	RAL7006 Beige Grey (Textured)
PT62 RAL1003 Signal Yellow (Textured)	PT63 RAL3001 Signal Red (Textured)	PT64 RAL6001 Emerald Green (Textured)	PT65 RAL5005 Signal Blue (Textured)	PT66 RAL5003 Sapphire Blue (Textured)

#### **Metallic Paint Colors**

PT22	PT48	PT28	PT49	PT32	
Platinum (Metallic Gloss)	Brass (Metallic Textured)	Dark Stainless (Metallic Gloss)	Bronze (Metallic Textured)	Dark Bronze (Metallic Gloss)	
PT46					
Aluminum (Metallic Textured)					

#### **Brushed Aluminum**

BAL	MAL	
Brushed Aluminum	Microbrushed Aluminum	

## **Specialty Finishes**



More RAL®, Pantone®, and custom finishes are available upon request. Setup fee and additional lead time applies. Call factory for details.