# Zynn 2" Ring - Pendant

AIP12229 194.00 in | Indirect

JOB NAME: TYPE: NOTES:

# SPILIGHTING PROJECT DETAILS

# DESCRIPTION

Zynn 2" Ring is the complete tool kit for lighting professionals. This is the line to specify when you need aesthetics you can count on, a wide range of scales, and the performance capabilities to light a space effectively and comfortably.

#### FEATURES & BENEFITS

- Sleek 2" x 3" profile
- Increase visual comfort, eliminate source brightness, and improve light uniformity with indirect lighting
- Get tight to the ceiling with the Close-Mount Indirect Batwing
   option
- Segmented for easy transportation and installation
- Clean, continuous lines of light with zero pixelation
- Coveted fit and finish
- · Hidden internal aircraft cable grippers are easy to adjust
- Integral power supply for easier installation
- Only one power drop
- Handcrafted in USA, BABA Compliant

#### SPECIFICATIONS

- LIGHT SOURCE: White LED light engine
- DISTRIBUTION: Indirect
- CRI: 80+ or 90+
- LUMEN MAINTENANCE: L80 = >60,000 Hrs.
- EFFICACY: 126 lm/W delivered
- CCT: 2700K, 3000K, 3500K, 4000K, 5000K
- VOLTAGE: 120-277V standard
- DRIVER: Integral Class 2 power supply
- MAX AMBIENT OPERATING TEMP: 32°C (90°F)
- DIMMING: 1% minimum dim level standard
- **CONTROLS:** 0-10V standard and Current NX optional. Contact factory for other controls (e.g., Lutron Athena, nLight, Enlighted, Encelium, Wattstopper, WaveLinx, or Casambi).
- INTEGRATED SURGE PROTECTION: LED components are

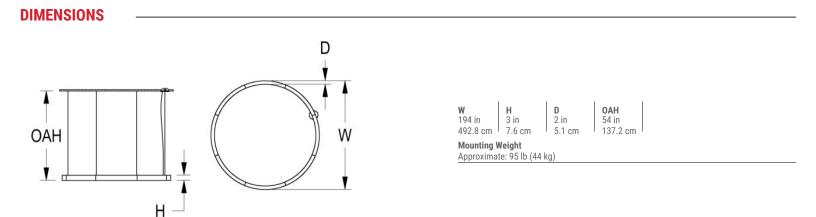




# **SPI**LIGHTING

protected against minor surge events

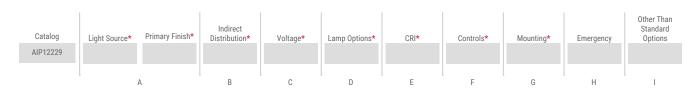
- DIFFUSER: Frosted clear acrylic
- **CONSTRUCTION:** Housing fabricated from 6000 series aluminum extrusion
- FINISH: Housing and mounting components finished to match. To specify separately, contact factory. Choose from 26 standard thermoset polyester powder coat paint colors or various metal finishes. RAL®, Pantone®, or custom finishes available upon request.
- MODIFICATIONS: Consult factory for all modification requests, including alternate sizes
- **APPROVALS:** ETL listed to UL standards (US & Canada) for use in damp locations; not recommended for exterior applications



#### **CONFIGURATOR**

To configure your spec sheet online, go to <u>www.spilighting.com/AIP12229</u>. Not all options are available in all configurations; consult factory for details.

#### **Required Field \***



### A - LIGHT SOURCE \*

To ensure color consistency, SPI uses precise bin selection and strict quality processes to maintain a 3-step (MacAdam) SDCM on all white LED lampings. Published LED luminaire wattages are calculated using a typical power supply efficiency of 88%; exact wattages may vary based on application. Alternative wattages available upon request. Choose an INDIRECT light source below:

IND-L169W   White 169W LED Light Engine	Delivered Lumens: 21,277
IND-L339W   White 339W LED Light Engine	Delivered Lumens: 42,680
IND-L678W   White 678W LED Light Engine	Delivered Lumens: 85,360



Cust\_Out |

Lumen Calculator: Enter Lumens or Watts if different than displayed

LU Min 21277 - Max 85360

W Min 169.0 - Max 678.0

See last page for finish options

\*For requests outside Min-Max range, please contact factory.

# **B** - INDIRECT DISTRIBUTION \*

Choose the optical distributing for the indirect portion of the ring:

DF\_SME | Symmetric (default)

BW<sup>1</sup> | Batwing

 $^{1}$  Delivered lumens are 90% of the output shown under Light Source 2.

#### **C - VOLTAGE \***

120-277V | Universal Voltage

### **D - LAMP OPTIONS \***

Apply multiplier from chart for delivered lumens at other CCT's and CRI's.

	700K   270 200K   300 500K   350 200K   400 200K   500	ОК ССТ ОК ССТ ОК ССТ
	80 CRI	
2700K	1.00	0.84
3000K	1.00	0.84

2700K	1.00	0.84		
3000K	1.00	0.84		
3500K	1.00	0.84		
4000K	1.00	0.84		
5000K	1.00	0.84		
1999				

## E - CRI \*

DF_80	I	(default)
90		

## F - CONTROLS \*

Extended lead times may apply for controls other than 0-10V. Contact factory for additional control options such as Lutron Athena, nLight, Enlighted, Encelium, Wattstopper, WaveLinx, Casambi, or others.

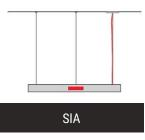
```
□ DF_DIM1 | 0-10V Control, 1% Dimming (default)
□ NX <sup>2</sup> | Current NX Wireless, 1% Dimming
```

<sup>2</sup> Canopy dimensions may change.. Unavailable in IND-L678W lamping

# **G - MOUNTING \***

Mounts to standard 4" octagonal junction box. Field adjustable cables allow fixture to be mounted at an application appropriate height (up to OAH). The aircraft ceiling coupler can be connected to power drop canopy or can be separated from the power drop canopy to gain flexibility in mounting.

SIA | 5" Flat Canopy & 8 Straight Aircraft Cables with White Power Cord; Integral Supply



#### H - EMERGENCY

EMR | Emergency Battery Remote

## **I - OTHER THAN STANDARD OPTIONS**

Specify overall height required from ceiling to the bottom of the fixture.

OAH | Pendant suspension length other than standard Length:



# **Standard Finishes**

The colors shown are representative. Their actual appearance may vary due to differences in display settings. You can request color chips by emailing <u>contact@spilighting.com</u>. Please note, finishes may not be available in all configurations.

#### **Paint Colors**

PT01 RAL9003 Signal White (Gloss)	PT51 Matte White (Textured)	PT02 White (Textured)	PT04 RAL9001 Cream (Textured)	PT67 RAL7044 Silk Grey (Textured)
PT53 RAL7035 Light Grey (Textured)	PT54 RAL7037 Dusty Grey (Textured)	PT55 RAL7012 Basalt Grey (Textured)	PT56 RAL7016 Anthracite Grey (Textured)	PT11 Black (Textured)
PT57 RAL1015 Light Ivory (Textured)	PT58 RAL8004 Copper Brown (Textured)	PT59 RAL6021 Pale Green (Textured)	PT60 RAL1019 Grey Beige (Textured)	PT61 RAL7006 Beige Grey (Textured)
PT62 RAL1003 Signal Yellow (Textured)	PT63 RAL3001 Signal Red (Textured)	PT64 RAL6001 Emerald Green (Textured)	PT65 RAL5005 Signal Blue (Textured)	PT66 RAL5003 Sapphire Blue (Textured)

#### **Metallic Paint Colors**



### **Brushed Aluminum**

BAL		MAL	
Brushed Aluminum		Microbrushed Aluminum	

# **Specialty Finishes**



More RAL®, Pantone®, and custom finishes are available upon request. Setup fee and additional lead time applies.Call factory for details.

